

The 2022 Healthcare Analytics Summit returned to an in-person format to educate and inspire attendees about the human side of healthcare analytics. After three jam-packed days filled with keynotes, breakouts, showcases, and peer-to-peer networking, here are some of the top insights from HAS 22.



Summit Satisfaction

Here's how conference attendees rated HAS 2022.

Satisfaction Rating:

99% ****

Recommend to a Friend:

92%

Likely to Come Again: 97%

to Educate:

Commitment

99%

Value: 98%

Networking Opportunities

General Networking:

99%

Birds of a Feather Satisfaction:

94%

BRAINDATE :

Total Braindate Connections: 487

Braindate topics Created: **156**

Educational Opportunities

Shawn Achor

Some of Our Highly-Rated Featured Speakers:



Elana Meyers Taylor

Top Emotional Intelligence Speaker

Five-Time Olympic Medalist, USA Bobsled



Jia Jiang Top Inspirational and Emotional Intelligence Speaker




Marzyeh Ghassemi, MSc, PhD Artificial Intelligence Professor and Researcher

Session Satisfaction







Summit Stats See how the 2022 numbers stack up.

Total Registrants:

1,197

61% of Attendees are **Healthcare Providers**

ተተተተተተ

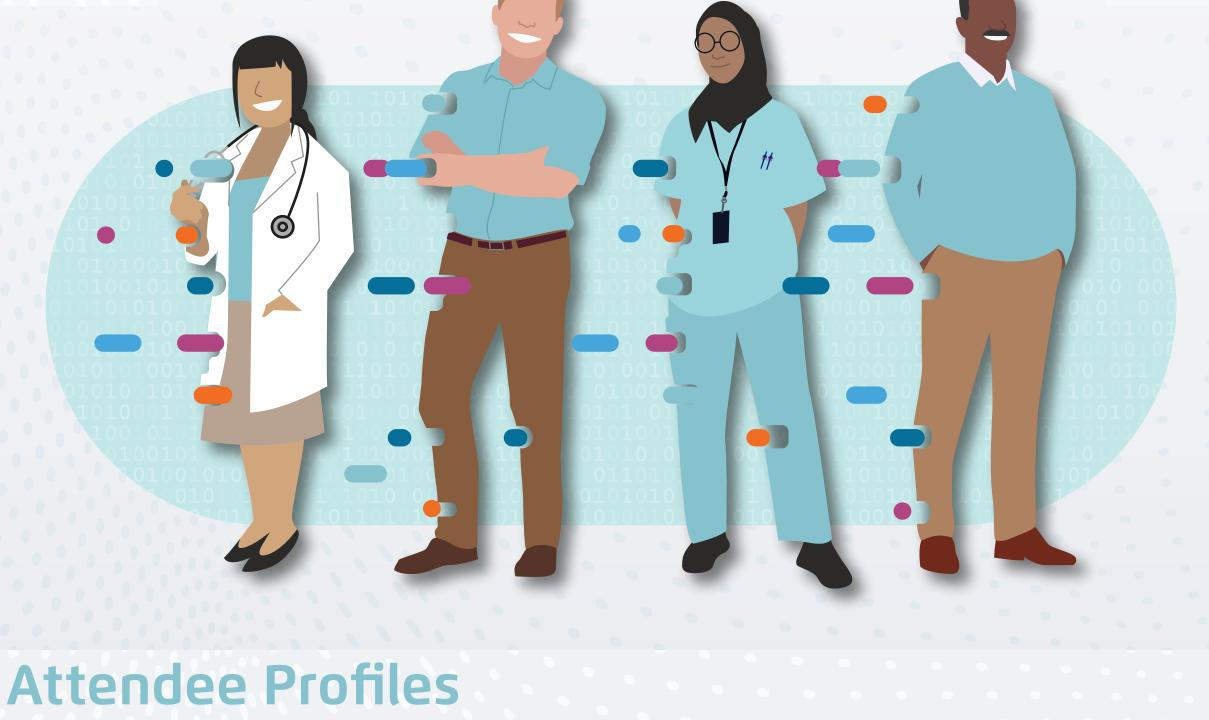
Organizations Grand America Hotel

266

99% Satisfaction

Salt Lake City, UT





How many years have you worked in healthcare?

1-5 Years 6-10 Years 11-20 Years

Take a look at the breakdown of 2022 attendees.

7% 21% 19% 31% 22% What is your current role? Describe your organization type:



15% IT/IS

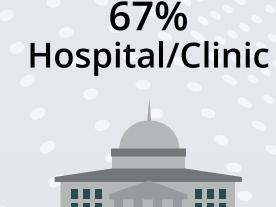


Top-Rated Questions



10% Quality





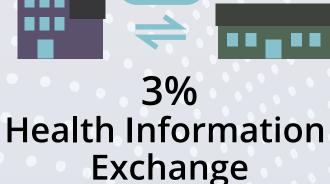
6% **Government Entity**





21-30 Years





5%

Healthcare Payer

31+ Years

How did your organization transform its

Which leadership roles were important

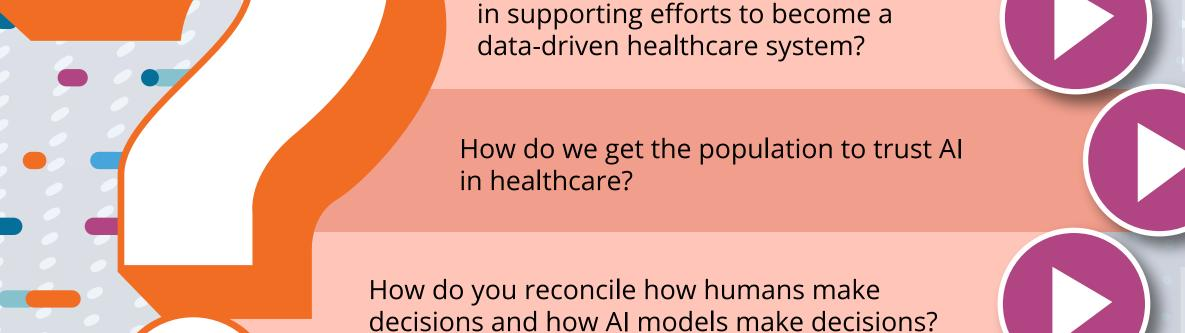
culture to support data-driven improvements?



Summit feedback and participation is an important part of HAS. See some of the 2022

top-rated questions that were asked-and voted-on by attendees.

Click here for the answer!



How do healthcare organizations provide equitable

care while balancing value-based outcome metrics?

